

ERP document

(e-Governance system)

CHAROTAR UNIVERSITY OF SCIENCE AND TECHNOLOGY

INDEX

No.	Content title	Page No.
1	Background	3
2	History	3
3	Purpose and advantages of e-Governance	3
4	Organizational structure of governance	4
5	Organizational structure of execution	4
6	Core modules of e-Governance	5
7	Organizational setup & security module	6
8	Student admission & fees module	7
9	HR module	8
10	Academic & timetable module	9
11	Examination module	10
12	Centralized database system	11
13	Finance & payroll module	12
14	Student counselling & feedback	13
15	Training & placement	14
16	Purchase & inventory module	15
17	Hostel management module	16
18	Communication module	17
19	Module integration	18
20	Operational methodology	19
21	Technology	20
22	Hardware requirement	22
23	Application software requirement	23

Background:

As the digital world grows and technology becomes more available to all stakeholders, CHARUSAT also thought of "going paperless and digital" in all their major operation areas. To create a smoother workflow amongst different stakeholders like students and staff members, university has implemented fullfledged automation system named as <u>e-Governance</u> since its inception in the year 2009.

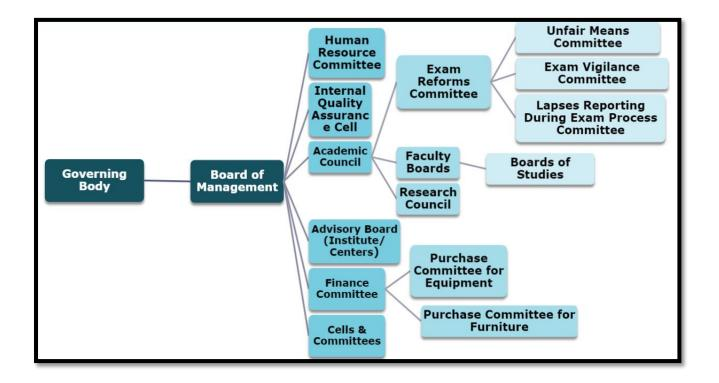
History:

2009, CHARUSAT has implemented In vear online an management system e-Governance in some areas like students' admission, academic setup and examinations. Year to year have been developed and implemented various modules including finance also. Currently, all major operations in CHARUSAT are being carried out in e-Governance system only. We keep developing newer functionalities and implementing newer modules on day to day basis and strengthening our ERP system.

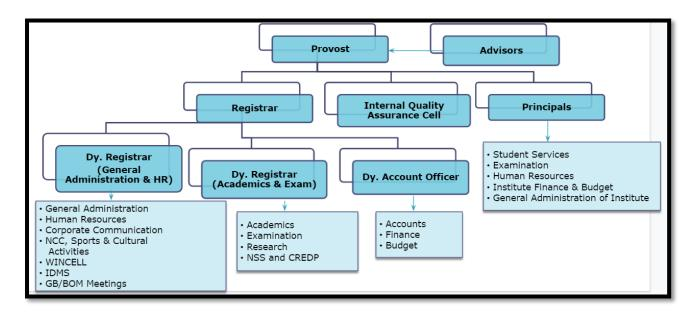
Purpose and advantages of e-Governance:

- Campus-wide integration of a conventional system.
- Reduction or elimination of manual processes.
- Improved strategic decision making and planning capabilities.
- Self-service environment for students and faculty.
- Support of sophisticated and advanced data analyses for use in decision making.
- Integrated workflow for the organization's best practices and decreased dependence on paper.
- Platform for re-engineering organization practices and continued process enhancements.

ORGANIZATIONAL STRUCTURE OF GOVERNANCE:



ORGANIZATIONAL STRUCTURE OF EXECUTION:



CORE MODULES OF E-GOVERNANCE:

1	ORGANIZATIONAL SETUP & SECURITY MODULE (Centralized single login for all modules and all users)
2	STUDENT ADMISSION & FEES MODULE (Enrollment to Convocation & Alumni)
3	HR MODULE (Employee Recruitment to Retirement)
4	ACADEMIC & TIMETABLE MODULE (Resource Management to Student Attendance)
5	EXAMINATION MODULE (Examination scheduling to Degree awarding)
6	CENTRALIZED DATABASE SYSTEM (Faculty Activities like publications, projects, events etc.)
7	FINANCE & PAYROLL MODULE (Budgeting, Costing & Asset Management, Tax Return & etc.)
8	STUDENT COUNSELLING & FEEDBACK MODULE (Student Mentoring, Course wise Faculty Feedback & other stakeholder's feedback)
9	TRAINING & PLACEMENT MODULE
10	PURCHASE & INVENTORY MODULE (Procurement to Payment Process)
11	HOSTEL MANAGEMENT MODULE (Registration, Fees, Room Allotment, Gate pass)
12	COMMUNICATION MODULE (Mobile App, Dashboard, Email, SMS)

1.ORGANIZATIONAL SETUP & SECURITY MODULE

- Faculty Setup
 Program Setup
 Institute Setup
 Department Setup
 Degree Setup
 Academic Year
 User Group Management
 User Management
 - User GroupWise Rights Management

2. STUDENT ADMISSION & FEES MODULE

Student Enrollment	Student Ledger with O/S Fees
Student Reshuffle Out/In	Pending/Outstanding Fees Management
Admission Cancel	Various Fees Reports
Generate Student- ID/Enrollment No	Course Registration
Fees Plan/Structure	Student Academic Information
Fees Receipt	Student Listing Report
Other Receipts	Student Convocation Details
Student Scholarship	 Intake vs. Admission Listing & Summary Reports
Deposit Refund	Student Portal
ACPC Account Management	Online Payment Integration

3. HR MODULE

Pay Commission	 Employee Event Management (Increment/Promotion/Transfer/Re signation/Retirement)
• Pay Band	Online Leave Application
Designation Master	Online Leave Approval/Rejection
Department Master	Manual Leave Entry
Leave Rules	Leave Cancellation
Employee Information	 Various Listing and Analysis Reports & Letter Generation
Employee Leave Op. Balance	Employee Portal
Attendance Discrepancy Rules Setup	 Auto generate leave based on Rules
Email Setting	Attendance Discrepancy Reports
Exclude Employee from Discrepancy	Employee Recruitment Module
 Integration with Punch (Biometrics) Data 	 Yearly and Term wise Goal Planning and Follow Up
 Generate Discrepancy by applying Rules 	Performance Appraisal

4. ACADEMIC & TIMETABLE MODULE

Resource Management	Faculty Subject Assignment
Division & Batch Creation	Assign Division & Batch
Time Slot Master	Student Subject Assignment
Subject Group Master	Create/Manage Time Table
Subject Master	Subject Lesson Planning
Subject Topic	Faculty Load Adjustment
Subject Resource Information	Teaching Off Management
Academic Calendar	Student Attendance
Syllabus Master	• Various Listing & Analysis Reports
Student Course Registration	 Alerts for Parents / Students via mail/SMS/Dashboard

5. EXAMINATION MODULE

Subject & Syllabus Master	Student Examination Attendance
Schedule Examination	Examination Marks
Examination Panel	Result / Grace Analysis
Examination Fees	Generate / Publish Result
Students Examination Form	Re-assessment Process
Hall Ticket	Grade Card & Transcript
Internal Examination System	Post Examination Reports
Exam Remuneration	Provisional Degree/Degree Certificate

6. CENTRALIZED DATABASE SYSTEM

Journal Publications	Event Organization
Conference Publications	 Research & Consultancy Project Management
 Book/ Book Chapter Publications 	AAA Generation* (Under Development)
• Patent	 Accreditation Module* (Under Development)
Event Participation	

7. FINANCE & PAYROLL MODULE

Receipts	Trial Balance
• Payments	Income & Expense
Expense & Purchase Vouchers	Balance sheet
Journal Vouchers	Cash Flow
Cheque Book Management & Cheque Generation	Budgeting
Outstanding Management	Asset Management
Account Ledger	Costing

Payroll

Earning/Deduction Heads	Salary Calculation & Modification
Earning/Deduction Setup	 Salary Release (Provision to Integrate with Bank)
 Prof. Tax & Income Tax Parameter Setup 	 Salary Posting (PF/Prof. Tax/I. tax etc.) Integrated with Finance
Employee Salary Information	DA Difference Calculation and Posting
 Integrated with Biometric for LWP 	Arrears Calculation & Payment
 Integrated with Hostel for deduction 	 All Govt. recognized PF, P. Tax and I. Tax Reports
Income Tax Planning	Various listing and analysis reports

8. STUDENT COUNSELLING & FEEDBACK

STUDENT COUNSELLING	FEEDBACK MODULE
My Counselees	Feedback Setup
Counselee Details - General	Faculty Feedback Form
Counselee Details - Academic	 Feedback Status Report (Detailed/Summary)
Counselling Session Schedule & Details	 Feedback Report (Question wise/Overall Percentage)
Annexures	 Faculty * Course Feedback Report
Graduated Student Statistics	 Institute Feedback Report (Objective/Descriptive)

9. TRAINING & PLACEMENT

- Company Master
- Student Career Selection
- Training & Placement Entry
- Ad-Hoc Report
- Summary Report

10. PURCHASE & INVENTORY MODULE

• Indent	Goods Receipt
Enquiry	• Invoice
Quotation	Dispatch
Rate Analysis	Stock Adjustment
Sanction Request	Stock Register
Purchase Order	Various Reports

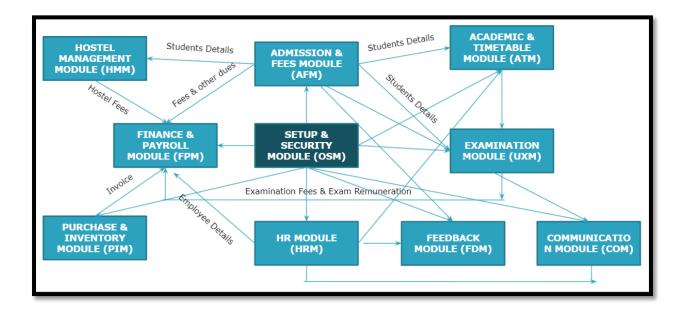
11. HOSTEL MANAGEMENT MODULE

Hostel Setup	Hostel Facilities
Student Registration	Gate Pass Entry
Hostel Fees & Deposit Collection	Hostel In-take vs. Allocation Analysis
Auto Room Allocation	Room Vacancy Report
Room Ex-Change/Inter Change	• Various Analysis and Listing Reports

12. COMMUNICATION MODULE

- Email to Student/Employee
- SMS to Student/Employee* SMS Service charges will be paid by Client to the service provider and it is not part of the project cost mentioned here.
- Dashboard Facility for notices, News, Alerts and events for Student/Employee
- Android & ios based smart phone Application for Staff and Students

Module Integration



OPERATIONAL METHODOLOGY

Development Methodology

- Initiation phase (Requirement Analysis, Scope, Partners, Potential Gap, Risk, Solutions)
- Definition phase (Functional Requirements, Operational Requirements, Limitations, Boundary)
- Design phase (Front End, Back End design)
- Development phase (Coding as per design, End User Interaction)
- Testing (Various Testing)
- Deployment (Start Using it, Training End User and Key User)

Implementation - Roles and Responsibilities

- Client has to define a Senior Executive who can take/derive organizational decisions and who will be ERP Project Champion, a Middle Senior Executive who can help in execution covering organizational process changes, hardware installations etc. and a System manager who can do overall communication with CHARUSAT and Client users.
- Project Monitoring and Implementation will be joint responsibility of CHARUSAT and Client.
- CHARUSAT and Client both have to declare the team within 15 days from work order confirmation.
- Dedicated Technical team will be appointed by CHARUSAT for onsite Implementation at Client site during implementation period.
- Frequent visit of CHARUSAT Project Manager at Client during the implementation period will be there.
- Periodical implementation report will be provided by CHARUSAT to Client and will be reviewed jointly.
- System manager of Client shall ensure availability of required information on time, manage meeting/training with core users/end users and make sure about the availability of required person and resource by CHARUSAT.
- Core Users / Key Users /end users of Client shall be available with the CHARUSAT Implementation team as and when required.
- Office Space with computers, network connectivity, and CHARUSAT webmail email and Google chat access should be provided by Client during implementation period.

Training Methodology

- During the implementation of the project, CHARUSAT will conduct a detailed training for the Client core user team. The key user training will be to train the key users in the detailed functionality of e-Governance and the configuration aspects. The key users have a role to play even after the project is complete and gone live. They will be responsible for supporting the end users after the implementation is over.
- Technical training will be provided for the System Manager identified from Client, to take care of day to day operations and trouble shooting. This would include, Server management, User management, Device management backup and restore of Database.
- Phase wise detailed training will be provided to end users identified by Client.
- Demo software will be installed for end users to hands on practice and CHARUSAT staff will guide end users personally on their desk for initial entries
- MS Power-point presentations will be provided for easy and quick reference.
- All the training and support will be provided at Client Campus Only.

Post Implementation Support

- After the implementation phase, Client is responsible for database backup and server and its storage management if the product is deployed on Client server. CHARUSAT will assist Client as and when required.
- 6 Months free offsite support will be provided by CHARUSAT after the phase wise production rollout.
- The support will be provided by adding ticket to shared document, via chatting on Google talk with our representative during office hours, by sending an email or on telephone during office hours.
- In general scenario support to resolve any bugs or other issues will be provided from CHARUSAT office.
- Free Support will cover error/issue fix, minor modifications in data entry UI and reports, user training and consultation on phone/chat, Monthly visit of Project Manager/Team Leader to review project status.

TECHNOLOGY

SOFTWARE	
OS	Windows Server - 2016 R2
IIS	Web Server - 8.x
IDE	Visual Studio 2012 Team System
Framework	ASP .Net - 3.5
Database server	MS SQL Server - 2019 R2
Versioning Control Tool	Visual Source Safe - 2005
Reporting Tool	Crystal Reports - 10.5

HARDWARE REQUIREMENT

- Three Servers are required. One will be as application server, one will be as database server and one will be as development server.
- The backup of database will be automatically taken on application server as per the predefined schedule.
- Daily night database backup will be copied on external hard drive for disaster management.

Minimum Recommended server configuration

- Intel Xeon Processor hexacore processor
- 16 Gb ECC RAM
- 1 TB Minimum Hard disk
- 1 Gbps Lan Speed
- 2 kVA UPS with 20 min battery backup

APPLICATION SOFTWARE REQUIREMENT:

- OS: Windows Server 2012/2016 enterprise with sp2/R2
- Database: SQL Server 2019 R2
- Visual Studio 2012 (on one Server) Preferable (Not mandatory)
- IIS 7.0 or higher
- WinRAR
- Adobe PDF Reader
- Microsoft office (on one Server) Preferable (Not mandatory)